# Journal Pre-proof

Norovirus Outbreaks in Hospitals in China: A Systematic Review

Fan Yu, Jiamei Fu, Mengdi Tan, Ruihan Xu, Yi Tian, Lei Jia, Daitao Zhang, Quanyi Wang, Zhiyong Gao

PII: S0195-6701(23)00319-5

DOI: https://doi.org/10.1016/j.jhin.2023.09.016

Reference: YJHIN 7048

To appear in: Journal of Hospital Infection

Received Date: 2 August 2023

Revised Date: 20 September 2023

Accepted Date: 21 September 2023

Please cite this article as: Yu F, Fu J, Tan M, Xu R, Tian Y, Jia L, Zhang D, Wang Q, Gao Z, Norovirus Outbreaks in Hospitals in China: A Systematic Review, *Journal of Hospital Infection*, https://doi.org/10.1016/j.jhin.2023.09.016.

This is a PDF file of an article that has undergone enhancements after acceptance, such as the addition of a cover page and metadata, and formatting for readability, but it is not yet the definitive version of record. This version will undergo additional copyediting, typesetting and review before it is published in its final form, but we are providing this version to give early visibility of the article. Please note that, during the production process, errors may be discovered which could affect the content, and all legal disclaimers that apply to the journal pertain.

© 2023 The Healthcare Infection Society. Published by Elsevier Ltd. All rights reserved.



#### Journal Pre-proof

- 1 Title: Norovirus Outbreaks in Hospitals in China: A Systematic Review
- 2 Authors:

Fan Yu<sup>a</sup>, Jiamei Fu<sup>b</sup>, Mengdi Tan<sup>b</sup>, Ruihan Xu<sup>b</sup>, Yi Tian<sup>b</sup>, Lei Jia<sup>c</sup>, Daitao Zhang<sup>c</sup>, Quanyi
Wang<sup>c</sup>, Zhiyong Gao<sup>c,\*</sup>.

5

- 6 Affiliations:
- <sup>7</sup> <sup>a</sup> The University of Hong Kong, School of Public Health, Hongkong, China
- <sup>b</sup> China Medical University, School of Public Health, Shenyang, China
- <sup>o</sup> Beijing Center for Disease Prevention and Control, Beijing, China.

#### 10 Corresponding author

- 11 Zhiyong Gao, PHD
- 12 Beijing Center for Disease Prevention and Control, Beijing, China; No.16 Hepingli Middle
- 13 Street, Dongcheng District, Beijing 100013, China
- 14 Tel: +86-136-9321-2562; Fax: +86-10 6440 7114
- 15 Email: zhiyonggao1@163.com
- 16
- 17 Declarations of interest: none.

18

19

# 1 Summary

*Background:* Norovirus (NoV) outbreaks in hospitals can potentially impair patient care
 and result in significant financial expenses. There is currently limited information on hospital
 NoV outbreaks in the Chinese mainland.

*Aim:* To systematically review the published literature to describe the characteristics of
 NoV outbreaks in Chinese mainland hospitals to facilitate prompt identification and control
 of outbreaks.

8 *Methods:* According to the Preferred Reporting Items for Systematic Review and Meta-9 Analysis standards, this systematic review was carried out. Databases including PubMed and 10 Web Of Science and Chinese Journals Online databases (China National Knowledge 11 Infrastructure (CNKI), Chinese Wan Fang digital database (WANFANG) were searched from 12 inception to July18, 2022.

Findings: A total of 41 NoV Chinese hospital outbreaks occurring before July18, 2022 13 were reported in 32 articles. Most reported outbreaks were from Shanghai and Beijing, and 14 occurred in December and January. Cases were mainly adults. The male-to-female ratio was 15 16 1.22:1. The majority of cases in NoV outbreaks were hospitalized patients (56.82%); medical staff were affected in 15 outbreaks. NoV outbreaks occurred in both private and public 17 hospitals, and in secondary and tertiary care centres), and occurred mainly in internal 18 medicine and geriatric departments. Person-to-person transmission was the primary 19 20 transmission mode and GII was more prevalent.

21 Conclusion: NoV outbreaks in hospitals can affect both patients and healthcare workers,
22 sometimes causing serious financial losses. In order to have a more complete understanding of
23 the disease burden caused by norovirus outbreaks, surveillance need be established in hospitals.
24

## 25 Introduction

Norovirus (NoV) is an important cause of gastroenteritis in healthcare settings; these 26 27 infections occur frequently, are highly contagious, and also are difficult to control(1). NoV 28 infection is increasingly being recognized as a major threat for the hospital that can affect both patients and healthcare workers(2). For example, one NoV outbreak report affected 143 29 patients and 30 healthcare workers, restricted new admissions to affected units, and resulted in 30 1,192 lost bed-days(3). Hospital NoV outbreaks can lead to disruption of patient care and 31 32 substantial economic costs associated with containment and ward closure(4). The economic impact of an NoV outbreak in a US hospital in 2004 was estimated to be over US\$650,000 (5). 33 Hospital outbreaks of acute gastroenteritis were estimated to cost £115 million in England in 34 2002-2003(6). Thus, there are surveillance systems for NoV outbreaks in hospital, such as the 35 English hospital NoV outbreak reporting system (HNORS)(7). Despite the importance of NoV 36 in hospitals, mainland Chinese data on hospital NoV infections and outbreaks are limited, and 37 there is no national surveillance system. To understand the characteristics of NoV outbreaks in 38 hospitals in Chinese mainland, and provide evidence for timely management and effective 39 40 control of NoV outbreaks in hospitals, we analyzed the epidemiological characteristics of NoV outbreaks in hospitals that published before July18, 2022. 41

## 42 Methods

# 1 Information sources and search strategy

This systematic review was carried out according to the Preferred Reporting Items for Systematic Reviews and Meta-analysis (PRISMA) standards. PubMed, Web of Science and Chinese Journals Online databases (China National Knowledge Infrastructure (CNKI), Chinese Wan Fang digital database (WANFANG) were searched from database inception to July18, 2022.

PubMed and Web of Science were searched using medical subject heading (MeSH) terms
in all fields including: "norovirus" AND "outbreaks" AND "hospitals"). Chinese databases
were searched using corresponding Chinese terms in the title, abstract and keywords, including:
norovirus/norwalk, outbreak/epidemic/clustered, hospital/ nosocomial/ward to select the
Chinese studies.

## 12 *Outbreak definition*

Norovirus outbreak: 2 or more epidemiologically linked cases of acute gastroenteritis in
the same setting, of which at least 2 cases tested positive for norovirus.

15 Suspected norovirus outbreak: 2 or more epidemiologically linked cases of acute 16 gastroenteritis in the same setting, of which one case tested positive for norovirus.

## 17 Inclusion and exclusion criteria

18 Studies had to meet all four of the following criteria for inclusion (i) reported NoV 19 outbreaks occurred in Chinese mainland, and published in English or Chinese; (ii) measurable 20 outcomes such as outbreak duration, number of cases, NoV genotype and transmission routes; 21 (iii) positive tests for NoV in stool or vomit specimens of patients; (iv) outbreaks occurred in 22 hospitals.

We excluded studies if they (i) did not meet the definition of a NoV outbreak or suspected NoV outbreak; (ii) reported outbreaks were caused by other pathogens in addition to NoV; (iii) were not available as full-text articles; (iv) were written in languages other than English or Chinese; (v) were review articles.

## 27 *Data abstraction*

Two independent reviewers (Fan Yu and Jiamei Fu) screened titles and abstracts for relevance. They used a standardized approach to conduct the literature search, data extraction. Any disagreements were resolved through discussion with a third reviewer. The reasons for exclusion were documented.

32 *Statistical analysis* 

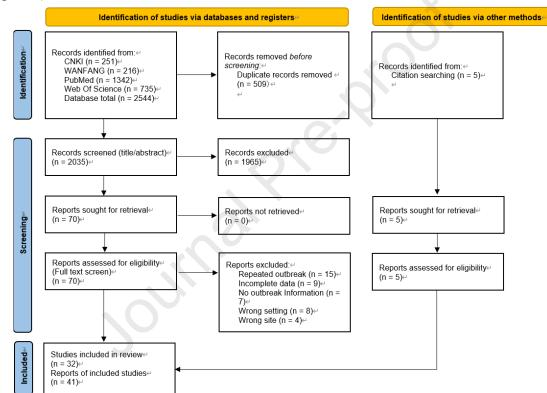
We used Endnote X9 (Clarivate Analytics, https://endnote.com) to import and manage retrieved records, Excel 2019 to collect epidemiological information of norovirus outbreaks and plot bar graphs. Statistical analysis was performed using Statistical Product Service Solutions software (version 19.0, International Business Machines Corporation, Chicago, IL, USA).

We used Pearson Chi-Square to compare the incidence of clinical features (diarrhoea, vomiting, fever, abdominal pain, nausea). Multiple comparison was performed by the 1 Bonferroni method. The statistical significance was set at a two-sided p-value of 0.05.

# 2 **Results**

## 3 Selection of studies

A total of 2544 publications were identified from the database search, after removing repeated records, 2035 literature was screening by title and abstract; 5 of these articles were included from citation searching. We assessed 70 full-text articles for eligibility. Of these, 15 articles reported repeated outbreaks, 9 did not have enough information for analysis, 7 did not have information of outbreaks, 8 reported the outbreaks outside Chinese mainland, and 4 did not occur in hospital. A total of 41 NoV outbreaks reported in 32 articles were finally included (Figure 1).

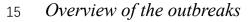


11

12 13

Figure 1. PRISMA flow diagram for the selection of studies(8).

14



A total of 41 NoV outbreaks, amounting to 1231 cases, were reported in Chinese hospitals before July18, 2022. Three of these outbreaks were suspected NoV outbreaks. The largest outbreak involved 406 cases and the smallest 5 cases; the median number of cases was 18. 40 studies reported the outbreak duration; the median was 7 d (range 2 to 27 d). Numbers of persons exposed and attack rates were reported for 35 outbreaks. The number of persons exposed ranged from 10 to 3,766; the median attack rate was 16.70% (range 3.13% to 100%). The main characteristics of individual outbreak included in the systematic review are

23 summarized in Table | . Most outbreaks were attributed to person-to-person transmission, but

- 1 much the largest outbreak (406 cases, affecting 7 buildings) was due to contamination of water
- 2 supply system(32).
- 3
- 4 Table |
- 5 Characteristics of included norovirus outbreaks

Year of publication	Provinces/ municipali ties	Year	Month	Duration (d)	No. exposure	No. cases	Attack rate (%)	Genotype	Modes of transmission	References
2007	Beijing	2006	12	2	36	8	22.22%	NA	unknown	(9)
2007	Beijing	2006	11	13	NA	18	NA	NA	person-to- person	(10)
2007	Zhejiang	2006	12	19	71	18	25.35%	GII	person-to- person	(11)
2007	Zhejiang	2007	12	26	NA	22	NA	NA	unknown	(12)
2008	Guangdon g	2006	12	23	1500	47	3.13%	NA	person-to- person	(13)
2008	Beijing	2006	11	4	NA	8	NA	NA	NA	(14)
2008	Beijing	2006	11	27	1412	87	6.16%	NA	person-to- person	(15)
2008	Beijing	2006	12	10	NA	8	NA	GII	NA	(16)
2008	Guangdon g	2007	1	5	68	14	20.59%	NA	unknown	(17)
2009	Beijing	2006	10	3	NA	7	NA	NA	person-to- person	(18)
2009	Beijing	2008	3	7	78	13	16.67%	NA	NA	(19)
2009	Beijing	2006	7	3	55	8	14.55%	NA	person-to- person	(20)
2009	Beijing	2008	2	3	52	9	17.31%	NA	person-to- person	(21)
2011	Beijing	2007	10	13	NA	24	NA	GII.4	person-to- person	(22)
2012	Beijing	2010	1	4	40	5	12.50%	NA	person-to- person	(23)
2012	Shanghai	2010	12	8	10	10	100.00 %	NA	NA	(24)
2012	Guangdon g	2011	6	6	69	10	14.40%	NA	person-to- person	(25)
2013	Guangxi	2012	7	9	92	22	23.91%	GII	person-to- person	(26)
2014	Beijing	2013	1	5	70	18	25.71%	GII	multiple	(27)
2015	Beijing	2010	12	7	135	22	16.30%	NA	person-to- person	(28)
2015	Shanghai	2013	4	16	147	17	11.56%	GII	person-to- person	(29)
2015	Anhui	2013	12	5	130	17	13.08%	GII	multiple	(30)
2015	Tianjing	2014	12	9	144	28	19.44%	NA	person-to- person	(31)
2016	Jiangsu	2012	7	7	3766	406	9.64%	GI	waterborne	(32)
2016	Guangdon g	2015	1	6	207	34	16.43%	NA	unknown	(33)
2016	Zhejiang	2015	1	5	57	16	28.07%	GII	person-to- person	(34)

2016	Beijing	2013- 2015	NA	NA	15	9	60.00%	GII	person-to- person	(35)
2017	Shanghai	2014	12	12	400	34	8.50%	GII.17	person-to- person	(36)
2018	Shanghai	2008	3	7	74	18	24.32%	NA	person-to- person	(37)
2018	Shanghai	2008	12	5	73	8	10.96%	GII	person-to- person	(37)
2018	Shanghai	2012	1	8	111	22	19.82%	GII	person-to- person	(37)
2018	Shanghai	2012	2	3	121	10	8.26%	GII	person-to- person	(37)
2018	Shanghai	2012	12	11	108	23	21.30%	GII	person-to- person	(37)
2018	Shanghai	2013	3	8	71	13	18.31%	GII	person-to- person	(37)
2018	Shanghai	2015	2	4	62	13	20.97%	GII	person-to- person	(37)
2018	Shanghai	2015	3	8	94	15	15.96%	GII	person-to- person	(37)
2018	Shanghai	2016	3	9	147	22	14.97%	GII	person-to- person	(37)
2018	Shanghai	2017	4	6	97	16	16.49%	GII	person-to- person	(37)
2019	Shandong	2016	2	5	394	40	42.10%	GII	multiple	(38)
2020	Shaanxi	2019	3	7	79	22	27.85%	GII	person-to- person	(39)
2020	Shanghai	2018	11	7	259	27	10.42%	GII.6	NA	(40)

1

2

# 3 Epidemiological characteristics of outbreaks

4 NoV hospital outbreaks were reported almost every year, with the greatest number of reports (10) in 2006 (Figure 2). The average time interval between occurrence of the 39 5 outbreaks for which exact times were reported and publication was 33 months. Outbreaks 6 occurred mainly in December (30.00%, 12/40), January and March (15.00%, 6/40) (Figure 3). 7 Fourteen NoV hospital outbreaks were reported in Shanghai and 14 in Beijing, followed 8 by 4 in Guangdong and 3 in Zhejiang respectively. There was only 1 NoV hospital outbreak in 9 Anhui, Jiangsu, Shandong, Shaanxi, Tianjin and Guangxi. Among 14 NoV hospital outbreaks 10 in Shanghai, 10 out of 14 occurred in Xuhui district. A total of 13 outbreaks occurred in Beijing, 11 with 4 in Haidian, 3 each in Chaoyang, Dongcheng and Xicheng Districts (Table I). The great 12 majority of outbreaks were attributed to 13

14 The NoV genotype was reported in 23 outbreaks; 22 were caused by GII and one was 15 caused by GI.

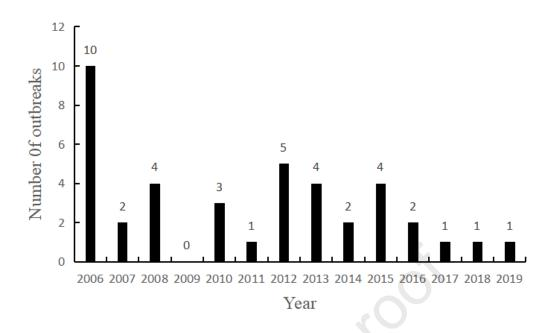
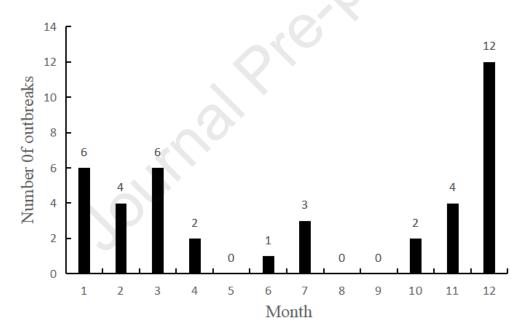


Figure 2. Yearly distribution of 40 hospital norovirus outbreaks in 10 regions.





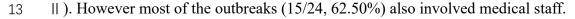
4

5

Figure 3. Monthly distribution of 40 hospital norovirus outbreaks in 10 regions.

# 6 *Characteristics of cases*

The ages of cases were described in 23 outbreaks. Ages ranged from 1.5 to 100 years; most cases were adults. There was much difference in the age ranges in outbreaks. Minimum age ranged from 1.5 to 75 years, and maximum ages from 63 to 100 years. Gender information was available for 20 outbreaks involving 486 cases. 267 cases were male and 219 were female (male-to-female ratio 1.22:1). The majority of infected individuals in the 24 outbreaks where the status of cases was noted were hospital inpatients, accounting for 56.82% (521/917) (Table



1 The symptoms associated with NoV infections are shown in Table II. Diarrhoea was much 2 the commonest symptom, occurring in 85.96% of cases (P < 0.05,  $\chi^2 = 818.514$ ). Multiple 3 comparisons of symptoms showed that diarrhoea was significantly commoner than vomiting, 4 abdominal pain and nausea, which were significantly more common than fever (P < 0.005).

5

Characteristics	% (n/N)
Sex	
Male	54.94% (267/486)
Female	45.06% (219/486)
Occupation	X
Hospitalized patients	56.82% (521/917)
Medical staff	28.68% (263/917)
Other persons	14.50% (133/917)
Clinical features	
Diarrhoea	85.96% (802/933)
Vomiting	44.07% (405/919)
Fever	18.16% (144/793)
Abdominal pain	47.89% (374/781)
Nausea	49.43% (305 /617)

6 Table || . Case characteristics of hospital NoV outbreaks.

7 \*Data on case: sex were included in 20 (45.45%), occupation in 24 (57.50%), and Clinical features (diarrhoea,

8 vomiting, fever, abdominal pain, nausea) in 25, 23, 18, 14, 12 outbreaks separately.

9

# 10 Types of hospitals

Forty NoV outbreaks occurred in hospitals and 1 in acommunity health service centre. 11 12 The types of hospitals were reported in 29 outbreaks, 13 occurred in tertiary hospitals (6 in grade A tertiary hospitals), 5 in secondary hospitals, 5 in primary hospitals, 4 in specialized 13 hospitals and 1 each in provincial and general hospitals. The affected departments were 14 identified in 31 outbreaks. Most outbreaks occurred in internal medicine (58.06%, 18/31) and 15 geriatric (38.71%, 12/31) departments. There was one outbreak affecting six departments: 16 neurosurgery, respiratory, orthopaedic, dermatology, cardiology and traditional surgery 17 department. 18

## 19 Laboratory findings

20 Sample types were recorded for 410 samples in 28 outbreaks. NoV detection rates were 21 51.98% (131/252) in faeces, 46.10% (65/141) on anal swabs and 37.50% (3/8) in faeces.

Virological testing of environmental samples was performed in 13 outbreaks, and was positive in 9. Positive sites were a male toilet, beds. countertops, waste bins, flush toilets and 1 cleaning equipment (mops, cloths). Staff hand sampling was undertaken in 8 outbreaks with

2 NoV detected on staff hands in one outbreak,

# 3 Control measures

4 Control measures were described in 33 outbreaks and were basically isolating the source 5 of infection, cutting off the transmission route and health education. The key priorities were 6 isolating patients and cleaning the surroundings. Cases were isolated in 31 outbreaks: bedspace 7 isolation was used in 11, a specialised isolation ward was established in 5 outbreaks, toilet 8 isolation only was employed in 1 outbreak, staff segregation in 2 outbreaks (sick nurses caring 9 for sick patients), and case movement was restricted in 1 outbreak. Ward closure was only 10 employed in 4 outbreaks, the duration of closer being 3, 5 and 7 days where this was specified.

- 12 Specific disinfection measures were recorded in 23 outbreaks. In ten outbreaks chlorinated 13 disinfectants were used, with six specifying concentration of disinfectant used (usually 1000 14 ppm).
- 15
- 16
- 17
- 18

# 19 **Discussion**

In China, NoV acute gastroenteritis outbreaks are primarily reported through "National 20 Public Health Emergency Event Surveillance System (PHEESS)" and "CaliciNet China", but 21 these two systems do not accurately describe the burden of NoV outbreaks in Chinese 22 hospitals. Studies showed data from PHEES and CaliciNet China only showed 4 and 3 NoV 23 outbreaks in hospital, respectively separately (41, 42). In this study, we focused on 41 24 hospital outbreaks of NoV reported before July18, 2022. The studies showed a pronounced 25 seasonal distribution. Person-to-person transmission was the predominant mode of 26 27 transmission and the prevalent norovirus was GII. It was noteworthy that more developed 28 region such as Shanghai and Beijing reported more outbreaks, which accords with our earlier observation(43) that more developed areas reported more NoV outbreaks. 29

Our data showed older adults are more likely to acquire a hospital NoV infection. Most likely, this is caused by longer hospital stays of the elderly and therefore extended exposure. However, increased susceptibility to NoV of the elderly and chronically ill may also be a factor (44). In our analysis, there was more NoV cases in males than females. However, in

another study, women constituted 61% (n = 1592) of patients aged  $\geq 70$  years(44, 45).

NoV outbreaks mainly affected inpatients, but medical staff were also affected in most reported outbreaks. However, medical staff can also be the main affected population in some NoV outbreaks (5). It is possible that numbers of healthcare workers are understated because infections are not reported, especially if symptoms occur over weekends or during holidays(46).

40

The main finding of this review is that nosocomial NoV outbreaks cause morbidity of both staff and patients, as well as leading to high financial costs to institutions. Ministry of 1 Health, the People's Republic of China (National Health Commission of the People's

- 2 Republic of China) issued the "The Measures for the Administration of the Hospital Grade
- 3 (Trial Draft)" in 1989. Hospitals at primary, secondary and tertiary levels are assessed and
- 4 identified as A, B and C in accordance with the measures, with an additional special grade for
- 5 tertiary hospitals, for a total of three levels and ten grades (47). Almost half of NoV hospital
- 6 outbreaks (44.83%,13/29) occurred in tertiary hospitals, with 6 in Grade A tertiary hospitals.
- 7 This may be attributed to better hospital infection reporting systems and higher
- 8 professionalism of health care staff. NoV hospital outbreaks mainly occurred in internal
- 9 medicine departments and geriatric departments. Wolak Z et al. found that more
- 10 gastrointestinal infections were reported in internal medicine wards, which accounted for
- 11 21.4% (48). These services may have longer hospital stays, especially among older adults (4),
- this may patients' chances of being involved in a NoV outbreak. NoV nosocomial outbreaks primarily affect weaker groups, such as elderly people living in institutions and people with
- primarily affect weaker groups, such as elderly people living in instit
   impaired immune systems(49).
- Control measures should be in place during outbreaks, including hand washing and 15 isolation of infected residents, exclusion of symptomatic staff and visitors, environmental 16 17 disinfection, and management of contaminated waste and laundry. However, in the majority of reports from China, only bedspace, rather than single room, isolation was employed. 18 Although chlorine-based disinfection was widely used, varying concentrations were used. As 19 20 there were no standard guidelines for the prevention and management of NoV outbreaks in 21 China in the early years, hospitals in China were unable to take effective infection control measures. The Chinese Center for Disease Control and Prevention released "Guidelines on 22 Outbreak Investigation, Prevention and Control of Norovirus Infection (2015)", which 23 specified the methods of disinfection of norovirus. Patients' vomit and feces should be 24 disinfected with a chlorine solution of 5000mg/L to 10000mg/L, floors, walls and surfaces 25 should be disinfected with a chlorine solution of 1000mg/L, clothing, bedding and other 26 fabrics should be disinfected in a chlorine solution with an effective chlorine of 500mg/L for 27 30 minutes and then washed (50). 28
- Our analysis has several limitations inherent to published studies. Firstly, our database was collected from outbreaks in studies published online, which is not enough for providing a comprehensive picture of hospital NoV infection in China. Secondly, Information about the genotypes of the isolated strains from each outbreak was not available and it was not possible to evaluate the distribution and effect of the genotype.
- 34 35

# 36 Conclusion

Prior to 2022, we identified 41 reported hospital NoV outbreaks in the Chinese mainland. Review of these showed that, as in other countries, outbreaks affect both patients and staff, and can be disruptive and expensive. In order to have a more complete understanding of the disease burden caused by norovirus outbreaks, surveillance need be established in hospitals in China.

# 42 **Conflict of interest statement**

1 None declared.

2

# 3 Funding statement

This work was supported by the Capital's Fund for Health Improvement and Research
[No.2020-2-1011] and High-level Public Health Technical Talents Construction Project
(Academic Leader 02-07)

- 7
- 8 9

# 10 **References**

Cummins M, Ready D. Role of the Hospital Environment in Norovirus Containment. J Infect Dis. 2016
 Feb 1;213 Suppl 1:S12-4.

Belliot G, Lopman BA, Ambert-Balay K, Pothier P. The burden of norovirus gastroenteritis: an
 important foodborne and healthcare-related infection. Clin Microbiol Infect. 2014 Aug;20(8):724-30.

14 important foodborne and healthcare-related infection. Clin Microbiol Infect. 2014 Aug;20(8):724-30.

Danial J, Ballard-Smith S, Horsburgh C, Crombie C, Ovens A, Templeton KE, et al. Lessons learned
 from a prolonged and costly norovirus outbreak at a Scottish medicine of the elderly hospital: case study.
 J Hosp Infect. 2016 Jun;93(2):127-34.

Kowalzik F, Binder H, Zöller D, Riera-Montes M, Clemens R, Verstraeten T, et al. Norovirus
 Gastroenteritis among Hospitalized Patients, Germany, 2007-2012. Emerg Infect Dis. 2018
 Nov;24(11):2021-8.

Johnston CP, Qiu H, Ticehurst JR, Dickson C, Rosenbaum P, Lawson P, et al. Outbreak management
 and implications of a nosocomial norovirus outbreak. Clin Infect Dis. 2007 Sep 1;45(5):534-40.

23 6. Lopman BA, Reacher MH, Vipond IB, Hill D, Perry C, Halladay T, et al. Epidemiology and cost of
24 nosocomial gastroenteritis, Avon, England, 2002-2003. Emerg Infect Dis. 2004 Oct;10(10):1827-34.

7. Harris JP, Adams NL, Lopman BA, Allen DJ, Adak GK. The development of Web-based surveillance
provides new insights into the burden of norovirus outbreaks in hospitals in England. Epidemiol Infect.
2014 Aug;142(8):1590-8.

Page MJ, McKenzie JE, Bossuyt PM, Boutron I, Hoffmann TC, Mulrow CD, et al. The PRISMA 2020
 statement: an updated guideline for reporting systematic reviews. BMJ. 2021;372:n71.

Yingmei L, Bin C,Jiang W, Kun L. Investigation and analysis of norovirus acute gastroenteritis outbreak
 in hospital. The 7th National Clinical Microbiology Annual Meeting and the 3rd Cross-Strait Clinical
 Microbiology and Infectious Diseases Symposium; 2007. p. 592-4; China, Chengdu. Chinese.

10. Chen MF, Gao Y, Jia LP, Zhang Y, Qian Y, Wu YH, et al. [A study on viral gastroenteritis attributed to
 noroviruses in hospitals]. Zhonghua Liu Xing Bing Xue Za Zhi. 2007 Feb;28(2):141-3. Chinese.

- Theng L, Xie L, Wang BM, Jiang LF, Wang RJ. Investigation on a group of norovirus infectious diarrhea
   in hospital. Strait Journal of Preventive Medicine. 2007;13(5):41-2. Chinese.
- 12. Xiao Z. Epidemiological investigation and analysis of gastroenteritis caused by norwalk virus infection.
- Proceedings of the 2007 Zhejiang Provincial Academic Conference on Medical Virus, Microbiology and
   Immunology. 2007.China, Zhejiang. Chinese.

40 13. Feng JH, Chen ZQ, Liao YB. Investigation and analysis of gastroenteritis caused by norwalk-like virus.

- 41 Modern Hospitals. 2008;8(5):4-5. Chinese.
- 42 14. Wu YH, LI DM, Gao Y, Wang SJ, Chen XM. Investigation and control of hospital infectious diarrhea

- 1 caused by norovirus. Chinese Journal of Nosocomiology. 2008(03):366-8. Chinese.
- 2 15. Xu Q, Lang LN, Zhang J, Qian Y, Jia LP, Zhang Z, et al. An Acute Norovirus Gastroenteritis Outbreak
- 3 in A Hospital. Acta Academiae Medicinae Sinicae. 2008;30(5):535-9. Chinese.
- 4 16. Zhang P, Zhang H, Chen J, Song ZJ. Enteritis Caused by Norwalk Virus in Hospital:Investigation and
  5 Analysis. Chinese Journal of Nosocomiology. 2008;18(7):1041-2. Chinese.
- 6 17. Cai YS, Liu YF, Shen JC, Wang DH, Mal WL, Qu XY. A Case of Norovirus Outbreak in A Hospital Ward.
- 7 热带医学杂志. 2008;8(3):274-5. Chinese.
- 8 18. Wang SL, Zhao XM, Shen YL, Yuan XN, Yang XS. Epidemiological investigation and analysis of a typical
  9 hospital infection event. Chinese Journal of Nosocomiology. 2009;19(23):3190-1. Chinese.
- 10 19. Wang GY, Jiang B, Sun ZJ, Chen YD. Investigation on an epidemic of norwalk viral enteritis in hospital.
- 11 Chinese Journal of Nosocomiology. 2009;19(22):3068-9. Chinese.
- Cheng VCC, Tai JWM, Ho YY, Chan JFW. Successful control of norovirus outbreak in an infirmary with
   the use of alcohol-based hand rub. J Hosp Infect. 2009 Aug;72(4):370-1.
- Li HY, Jiang B, Sun ZJ, Chen HY, Li J. Norovirus in Hospital: Its Epidemiological Investigation. Chinese
   Journal of Nosocomiology. 2009;19(02):166-7. Chinese.
- Liu YX, Liu LJ, Suo JJ, Xing YB, Jia N, Liu G, et al. Outbreak of norovirus gastroenteritis in geriatrics
   ward. Chinese Journal of Nosocomiology. 2011;21(6):1136-8. Chinese.
- 23. Zhang DX, Li CL, Tian CF. Investigation, analysis and control of suspected nosocomial infection
  outbreak of norovirus diarrhea. Chinese Journal of Medicine. 2012;47(01):57-9. Chinese.
- 20 24. Chen H, Yao JZ. Control and nursing of norovirus infection outbreak in geriatric ward. Journal of
  21 Nursing Science. 2012;27(01):86-7. Chinese.
- 22 25. Zhong WL, Shen SF, Fu SS, Wang L, Chen XL, Zhu JZ. et al. Investigation on an outbreak of norovirus
- 23 gastroenteritis in senior psychiatric ward. Medical Journal of Chinese People's Health. 2012;24(13):1635-
- 24 6,42. Chinese.
- 26. Huang ZG, Jim JY, Wu SH, Cao Rong. Investigation on an event of norovirus infectious diarrhea in a
  hospital. Internal Medicine. 2013;8(2):181-2. Chinese.
- 27. Liu XX, Chu YH, Sun XY, Qin D, Ren J. An epidemiological investigation on infectious diarrhea outbreak
  28 caused by norovirus. Capital Journal of Public Health. 2014;8(2):75-7. Chinese.
- 28. Yi YW, Sun YM, Sun PY, Gao ZY. An outbreak of norovirus gastroenteritis in a hospital ward. Modern
   Preventive Medicine. 2015;42(18):3399-402. Chinese.
- 29. Chu XJ, Li Y, Tang H. Investigation on an outbreak of norovirus nosocomial infection in elderly
   inpatients. Journal of Environmental and Occupational Medicine. 2015;32(06):557-60. Chinese.
- 33 30. Wu ZC, Wang JS, LI XX, Gao WL, Liu MH. Investigation and analysis of an outbreak of infectious
  34 diarrhea in a hospital. Anhui Journal of Preventive Medicine. 2015;21(4):294-6. Chinese.
- 35 31. Yang SY, Chang H, Zhao Y, Lei M, Zhi XL. Epidemiological investigation and emergency treatment of
- an outbreak of norovirus infection in hospital. Chinese Journal of Disinfection. 2015;32(12):1281-2. Chinese.
- 37 32. Lv WW, Mao YX, Zhou H, Zhang J, Cha RS, Gao YJ, et al. An outbreak of norovirus infection associated
  38 with contamination of secondary water supply in a hospital. Disease Surveillance. 2016;31(1):49-53.
- 39 Chinese.
- Xie YQ, Wang P, Yu YM, Lin XT. An outbreak of infectious diarrhea in hospital caused by mental patient
   infected with norovirus. Journal of Medical Pest Control. 2016;32(9):981-3. Chinese.
- 42 34. Wang SY, Yu KM, Peng J, Chen H, Wang XY, Hu JF.et al. An outbreak investigation of an imported
- 43 norovirus hospital infection.. Preventive Medicine. 2016;28(02):136-9. Chinese.
- 44 35. Zhang HY, Xu WC, Guo JX, Sun BJ, Wang J, Wu W, et al. Epidemiological characteristics of norovirus

- 1 infection clusters in Dongcheng District of Beijing from 2013 to 2015. International Journal of Virology.
- 2 2016;23(4):242-5. Chinese.
- 3 36. Cui C, Pan L, Wang Y, Xue C, Zhu W, Zhu L, et al. An outbreak of acute GII.17 norovirus gastroenteritis
- 4 in a long-term care facility in China: The role of nursing assistants. J Infect Public Health. 2017 Nov-

5 Dec;10(6):725-9.

- 6 37. Qian ZY, Zhang YW, Yan BQ, Wang YM. Epidemiological characteristics of 12 outbreaks of acute
- gastroenteritis caused by norovirus in medical institutions in Xuhui District of Shanghai from 2008 to 2017..
  Chinese Journal of Nosocomiology. 2018;28(11):1633-6+53. Chinese.
- 9 38. Liu XY. Epidemiological investigation and analysis of an outbreak of norovirus infection. Journal of
  10 Diseases Monitor & Control. 2019;13(05):337-9. Chinese.
- 39. Bai Y, Li Y, Liu Jifeng, Chen Zhijun. Investigation on an outbreak of norovirus infection in a hospital in
- 12 Xi 'an, Shaanxi Province in 2019. Disease Surveillance. 2020;35(08):773-6. Chinese.
- 13 40. Zhang XF, Chen JR, Song CL, Xie DJ, Tan M, Wang L, et al. Characterization of a hospital-based
- 14 gastroenteritis outbreak caused by GII.6 norovirus in Jinshan, China. Epidemiol Infect. 2020 Dec 9;148:e289.
- 41. Jin M, Wu S, Kong X, Xie H, Fu J, He Y, et al. Norovirus outbreak surveillance, China, 2016-2018. Emerg
  Infect Dis. 2020;26(3):437-45.
- 42. Lian Y, Wu S, Luo L, Lv B, Liao Q, Li Z, et al. Epidemiology of norovirus outbreaks reported to the
  public health emergency event surveillance system, china, 2014–2017. Viruses. 2019;11(4):342.
- 43. Yu F, Jiang B, Guo X, Hou L, Tian Y, Zhang J, et al. Norovirus outbreaks in China, 2000-2018: A
  systematic review. Rev Med Virol. 2022 Nov;32(6):e2382.
- 44. Franck KT, Nielsen RT, Holzknecht BJ, Ersbøll AK, Fischer TK, Böttiger B. Norovirus Genotypes in
  Hospital Settings: Differences Between Nosocomial and Community-Acquired Infections. J Infect Dis. 2015
  Sep 15;212(6):881-8.
- 24 45. Diez-Valcarce M, Lopez MR, Lopez B, Morales O, Sagastume M, Cadena L, et al. Prevalence and
- genetic diversity of viral gastroenteritis viruses in children younger than 5 years of age in Guatemala, 20142015. J Clin Virol. 2019 May;114:6-11.
- 46. Kanerva M, Maunula L, Lappalainen M, Mannonen L, Bonsdorff C-Hv, Anttila V-J. Prolonged norovirus
  outbreak in a Finnish tertiary care hospital caused by GII.4-2006b subvariants. J Hosp Infect. 2008;71(3).
- 47. Liu C. [The development of hospital buildings and facilities in Beijing under the influence of '
  hierarchical management approach'], [dissertation]: Tianjin University; 2005.Chinese.
- 48. Wolak Z, Wałaszek AZ, Dobroś W, Wałaszek MJ, Jagiencarz-Starzec B. Prevalence of gastrointestinal
  system infections acquired in Provincial Hospital in 2004-2013. Przegl Epidemiol. 2014;68(4):661-8.
- 49. Lopman BA, Reacher MH, Vipond IB, Sarangi J, Brown DW. Clinical manifestation of norovirus
  gastroenteritis in health care settings. Clin Infect Dis. 2004 Aug 1;39(3):318-24.
- 50. Qiaohong L, Lu R, Miao J, Shenghui C, Jun Y, Huilai M, et al. [Guidelines on outbreak investigation,
- 36 prevention and control of norovirus infection (2015)]. Zhonghua yu fang yi xue za zhi [Chinese journal of
- 37 preventive medicine]. 2016;50(1). Chinese.

38